BLESSING SYSTEM

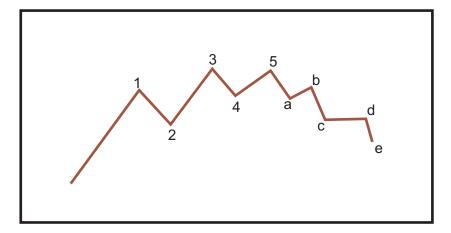
work in every pair

created by Rifo.valas 2006

Introduction

Do you remember elliot wave?

Yes, your are right... let's see how elliot wave does... it always happens in every time frame



my system is inspired with elliot wave.. but i make it more simple. And it work and truly profit.

As you can see.. always there are **forward and reverse points**. No matter what time frame.

How It Works?

This system is two way open position (OP). Yes, we OP long and short at the same time at the same pair. It's risky? yes it is... but it can be managed. I will show you...

PAIR GU

Position	Level	LOT	OP	SL	TP
Buy	1	0.1	1.7865	0	1.7885
Buy Limit	2	0.1	1.7845	0	1.7865
Buy Limit	3	0.2	1.7825	0	1.7845
Buy Limit	4	0.4	1.7805	0	1.7825
Buy Limit	5	0.8	1.7785	0	1.7805
Buy Limit	6	1.6	1.7765	0	1.7785
Buy Limit	7	3.2	1.7745	0	1.7765
Buy Limit	8	6.4	1.7725	0	1.7745

Position	Level	LOT	OP	SL	TP
Sell	1	0.1	1.7861	0	1.7841
Sell Limit	2	0.1	1.7881	0	1.7861
Sell Limit	3	0.2	1.7901	0	1.7881
Sell Limit	4	0.4	1.7921	0	1.7901
Sell Limit	5	0.8	1.7941	0	1.7921
Sell Limit	6	1.6	1.7961	0	1.7941
Sell Limit	7	3.2	1.7981	0	1.7961
Sell Limit	8	6.4	1.8001	0	1.7981

As you see... there are each 8 level OP buy and sell that we have..

It's mean there are $8 \times 20 \text{ pips} = 160 \text{ pips}$ securing position. In manual you don't have to OP all... just when the price near the level then you set the OP.

Let's Have a Rock

When below level executed then the TP of previous level must be set to current level.

ex.

Position	Level	LOT	OP	SL	TP
Sell	1	0.1	1.7861	0	1.7961
Sell	2	0.1	1.7881	0	1.7961
Sell	3	0.2	1.7901	0	1.7961
Sell	4	0.4	1.7921	0	1.7961
Sell	5	0.8	1.7941	0	1.7961
Sell	6	1.6	1.7961	0	1.7961
Sell	7	3.2	1.7981	0	1.7961
Sell Limit	8	6.4	1.8001	0	1.7981

Current Level

when it hit level 7 of sell the TP must be set to the current level it's level 7 when the level 7 TP is hit are you lossing your money ????

lets we calculate (all in mini account):

```
level 1 loss
                  -100 pips
                                     0,1 \text{ lot } x - 100 \text{ pips}
                                                                  = -$10
level 2 loss
                  - 80 pips
                                     0,1 \text{ lot } x - 80 \text{ pips}
                                                                  = -\$8
level 3 loss
                  - 60 pips
                                     0.2 \text{ lot } x - 60 \text{ pips}
                                                                  = -$12
level 4 loss
                 - 40 pips
                                     0.4 lot x - 40 pips
                                                                  = -$16
level 5 loss
                  - 20 pips
                                     0.8 \text{ lot } x - 20 \text{ pips}
                                                                  = -$16
level 6 loss
                                     1.6 lot x 0 pips
                                                                  = \$0
                  0 pip
level 7 profit 20 pips
                                     3.2 lot x 20 pips
                                                                  = $64
                                                                  = $2
```

as you see... are loss your money ???... no it's give your more dollar. now let we see the result of buy position

Remember

Every Time the TP are hit..... the level must be restart to 1.

ex.

Position	Level	LOT	OP	SL	TP
Buy	1	0.1	1.7865	0	1.7885
Buy	1	0.1	1.7845	0	1.7865
Buy	1	0.1	1.7825	0	1.7845
Buy	1	0.1	1.7805	0	1.7825
Buy	1	0.1	1.7785	0	1.7805
Buy	1	0.1	1.7765	0	1.7785
Buy	1	0.1	1.7745	0	1.7765
Buy Limit	2	0.1	1.7725	0	1.7745

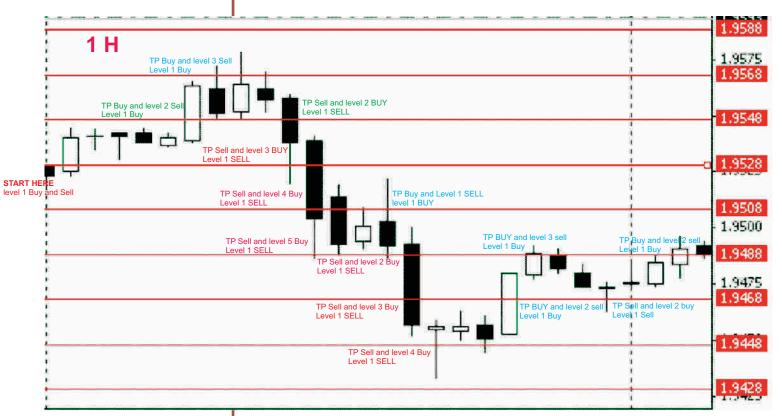
How many we got? Buy 1 profit 20 pips 0,1 lot x 20 pips = \$2 = \$2 Buy 2 profit 20 pips 0,1 lot x 20 pips = \$2 Buy 3 profit 20 pips 0,1 lot x 20 pips 0,1 lot x 20 pips = \$2 Buy 4 profit 20 pips Buy 5 profit 20 pips 0,1 lot x 20 pips = \$2 0,1 lot x 20 pips = \$2 Buy 6 profit 20 pips Buy 7 profit 20 pips 0,1 lot x 20 pips

So if we calculate the long and short position we have = \$14+\$2 = \$16 Which mean we get \$16/0,1 lot = 160 pips just in a day in one pair imagine if we trade in 5 major pair we should have 800 pips in a day.

Is it great ???
No matter your position is.. you still get dollar.

No let we see the real chart



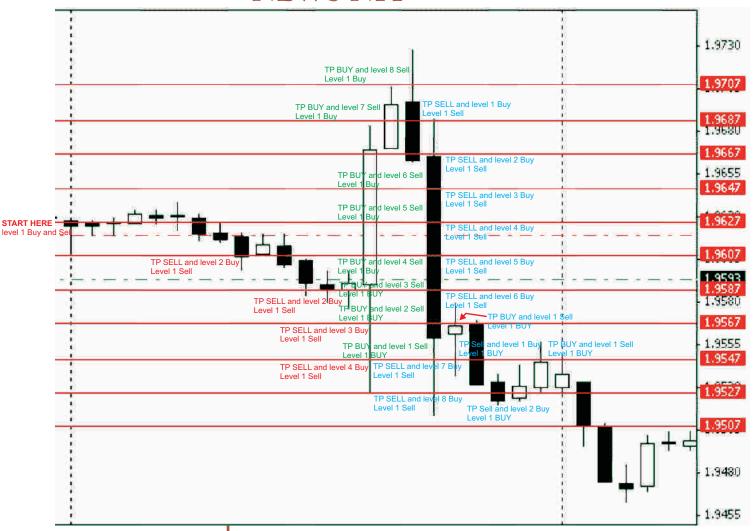


1 day chart

In that chart we got 14 TP each TP will give you 20 pips so we got 280 pips and each TP give you \$2 and we got \$28

Was that so sweet...

NEWS NFP



It's really make me so confuse to draw the TP...:)

As chart shown we got 24 times TP !!!!

that mean we got 480 pips and \$48

:)

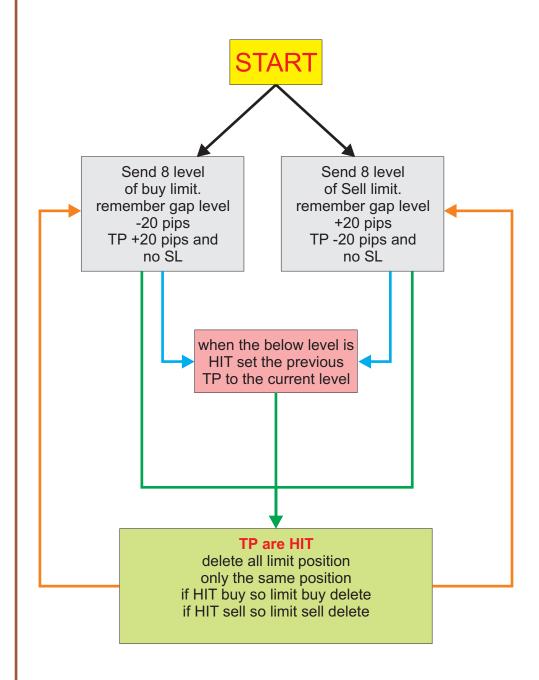
was that so sweet ... ????

NOW IT'S TIME FOR YOU PROGRAMMER

i realize, that i don't have enough time to sit like a baby in front of my computer. It's time for you programer to help me and all traders out from this killing time trading.

As you can see the method is very simple:

Here i try to make the flow chart, i'm sorry if mistake:



THE OTHERS LEVEL

Here are the others level. Remember more lot more margin you need. If you only have very tight balance just use 0,1 lot. It's more save for you. But if you have a huge balance it would be no problem.

Level			LOT		
1	0.1	0.2	0.3	0.4	0.5
2	0.1	0.2	0.3	0.4	0.5
3	0.2	0.3	0.4	0.5	0.6
4	0.4	0.7	1	1.3	1.6
5	0.8	1.4	2	2.6	3.2
6	1.6	2.8	4	5.2	6.4
7	3.2	5.6	8	10.4	12.8
8	6.4	11.2	16	20.8	25.6
Give you	\$2	\$4	\$6	\$8	\$10
Level			LOT		
1	0.6	0.7	0.8	0.9	1
2	0.6	0.7	0.8	0.9	1
3	0.7	0.8	0.9	1	1.1
4	1.9	2.2	2.5	2.8	3.1
5	3.8	4.4	5	5.6	6.2
6	7.6	8.8	10	11.2	12.4
7	15.2	17.6	20	22.4	24.8
8	30.4	35.2	40	44.8	49.6
Give you	\$12	\$14	\$16	\$18	\$20

All are calculated in mini account leverage 1:100 in pair GU.

THE END

I'm sorry if My English Is Bad.. But i'm learning to make it perfect